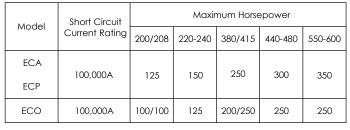
## EC Single Source Fire Pump Controller





APPROVED
LISTED

1/2" (13mm) Female N.P.T.-Nominal (Trade Size) American Std. Tapered Pipe Thread

## Notes:

Construction: NEMA Type 2, 12, 3R, and 4

Finish: Fire Pump Red

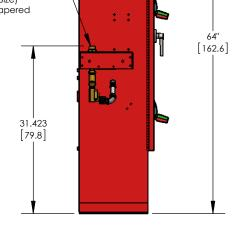
Conduit Entrance: Conduit Entry on Top or Bottom.

Conduit Hubs: Protect Equipment from Drilling Chips
Waterproof Hubs Required for Top Entry

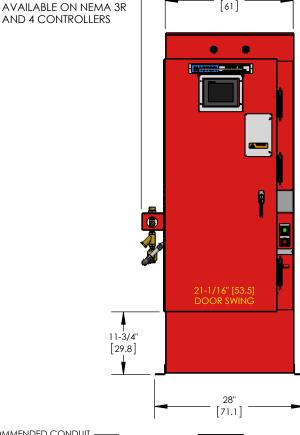
Access: Front Mounting: Floor Mount

Shipping Weight: 395 Lbs. (180 kg) Max.

Dimensions In Inches and [Centimeters]

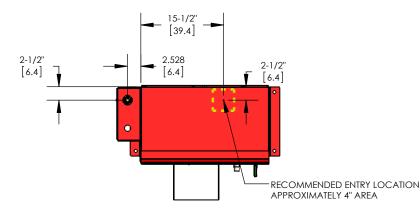


[33]



28-1/2<sup>1</sup>

DISPLAY SHIELD ONLY



RECOMMENDED CONDUIT
ENTRY AREA AT BOTTOM
OF CONTROLLER. AREA IS
APPROX 8-1/4" x 17-1/4"

[27.9]

(4) Ø9/16" (14 mm)
Mounting Holes

26"

[6.4]

MASTER CONTROL SYSTEMS INC. LAKE BLUFF, ILLINOIS U.S.A.

MODEL EC 64" DIMENSIONAL DRAWING - G4 - TYPE 12, 3R and 4

DATE 11-27-2014

66

DWG. NO. 21001 REV.